USHE Key Student Indicators

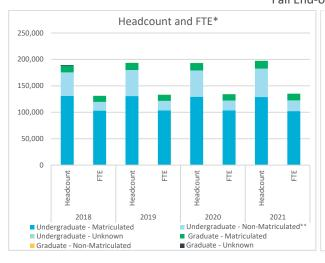


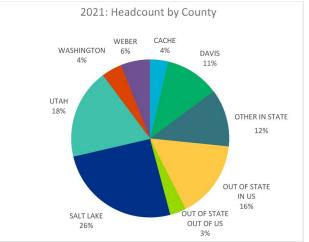
Contents

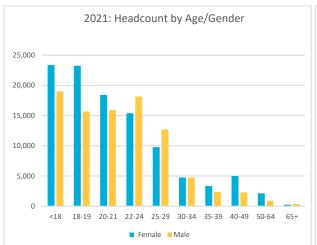
Degree-Granting Key Student Indicators	
Overall	1
Research Universities	
University of Utah	2
Utah State University	3
Regional Universities	
Southern Utah University	4
Utah Tech University	5
Utah Valley University	6
Weber State University	7
Community Colleges	
Salt Lake Community College	8
Snow College	9
Technical College Key Student Indicators	
Overall	10
Bridgerland Technical College	11
Davis Technical College	12
Dixie Technical College	13
Mountainland Technical College	14
Ogden-Weber Technical College	15
Southwest Technical College	16
Tooele Technical College	17
Uintah Basin Technical College	18

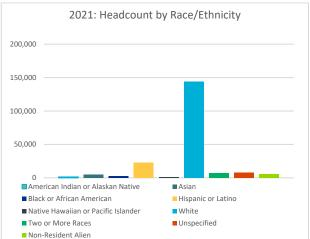
USHE Degree-Granting Institutions

Student EnrollmentsFall End-of-Term

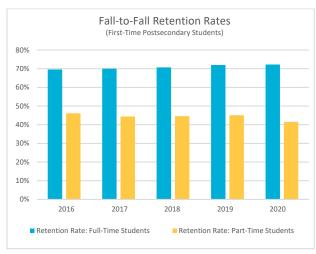








Retention and Awards





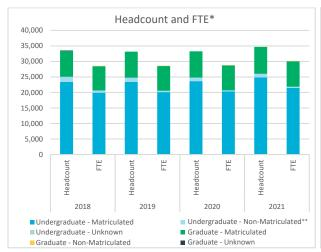
^{*}FTE is full-time equivalent students and is a representation of institutional instructional activity.

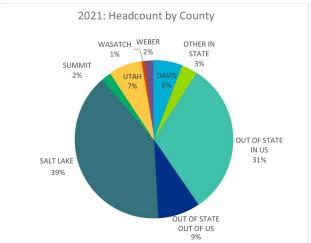
^{**}Approximately 72.88% of the Undergraduate – Non-matriculated students each year are high school students.

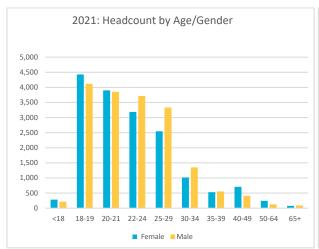
University of Utah

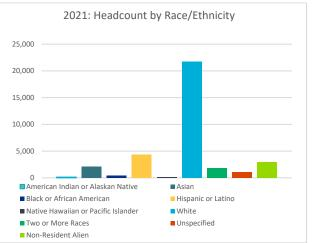
Student Enrollments

Fall End-of-Term

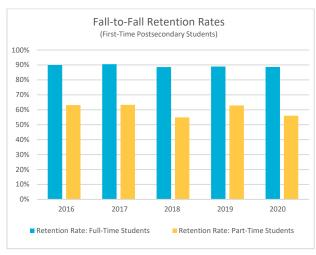


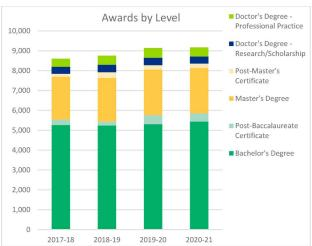






Retention and Awards





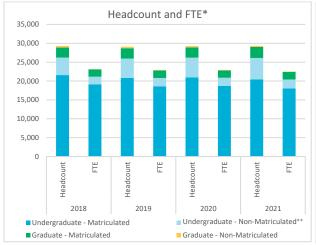
*FTE is full-time equivalent students and is a representation of institutional instructional activity.

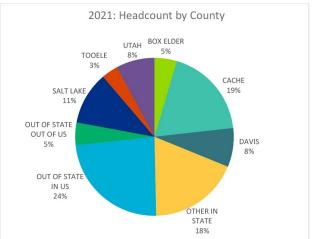
^{**}Approximately 20-30% of the Undergraduate – Non-matriculated students each year are high school students.

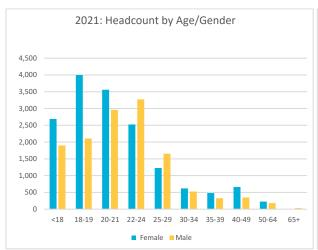
Utah State University

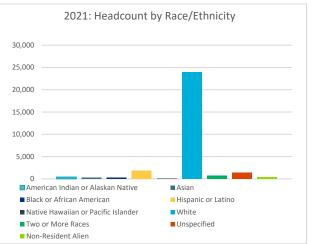
Student Enrollments

Fall End-of-Term

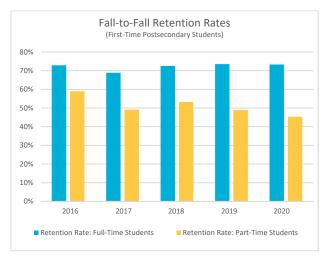


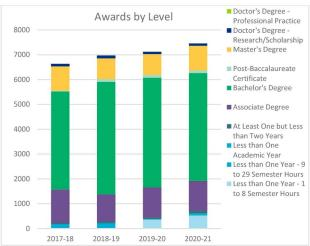






Retention and Awards





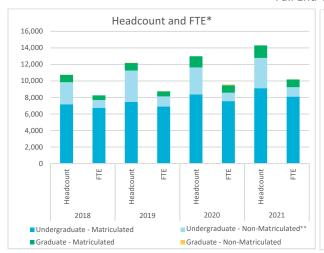
^{*}FTE is full-time equivalent students and is a representation of institutional instructional activity.

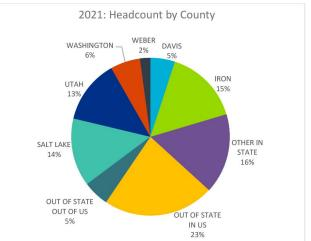
^{**}Approximately 57-80% of the Undergraduate – Non-matriculated students each year are high school students.

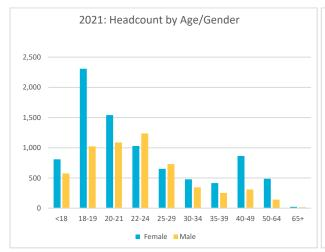
Southern Utah University

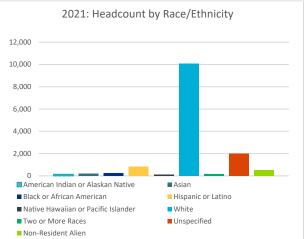
Student Enrollments

Fall End-of-Term

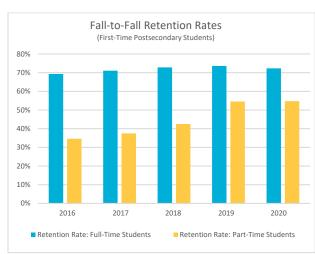


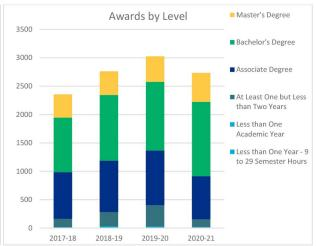






Retention and Awards



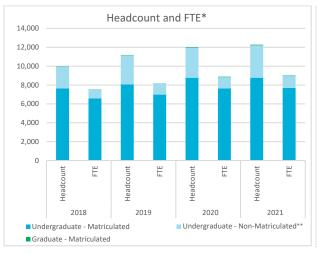


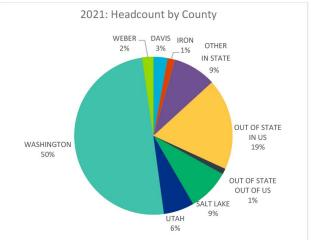
*FTE is full-time equivalent students and is a representation of institutional instructional activity.

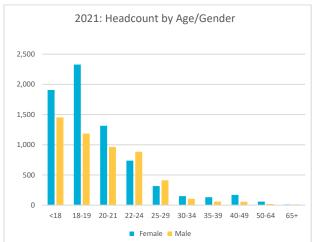
^{**}Approximately~30-35%~of~the~Undergraduate-Non-matriculated~students~each~year~are~high~school~students.

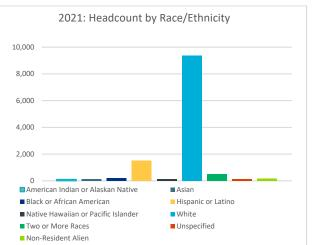
Utah Tech University

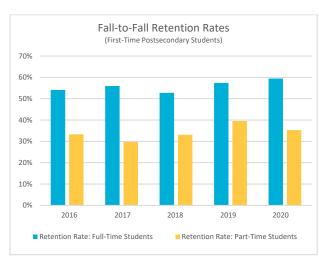
Student Enrollments Fall End-of-Term

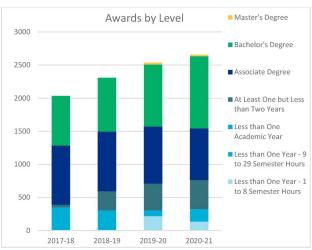












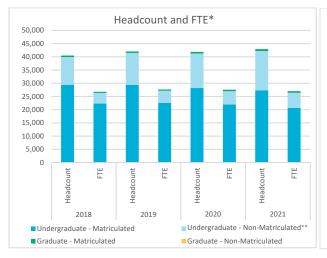
^{*}FTE is full time equivalent students and is a representation of institutional instructional activity.

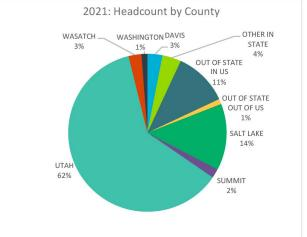
One FTE student = 30 attempted credit hours/year

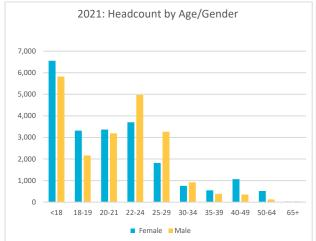
^{**}Approximately 90-95% of the Undergraduate – Non-matriculated students each year are high school students.

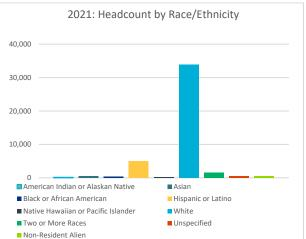
Utah Valley University

Student Enrollments Fall End-of-Term

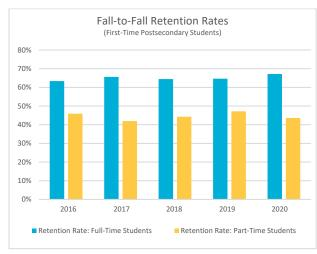


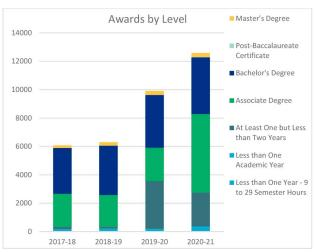






Retention and Awards





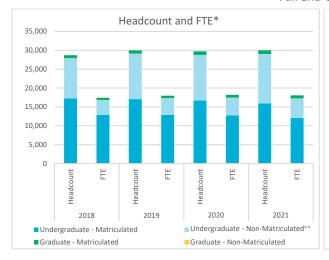
*FTE is full-time equivalent students and is a representation of institutional instructional activity.

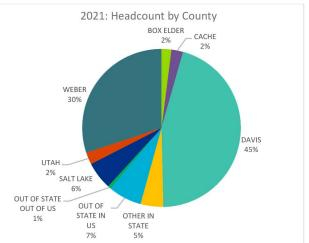
^{**}Approximately 95-100% of the Undergraduate – Non-matriculated students each year are high school students.

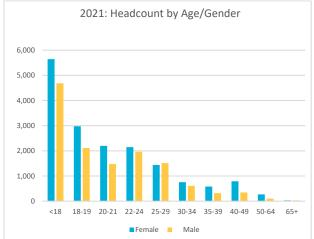
Weber State University

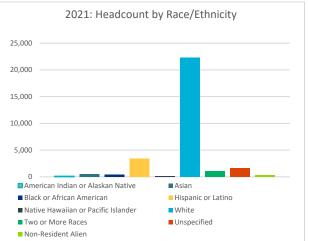
Student Enrollments

Fall End-of-Term

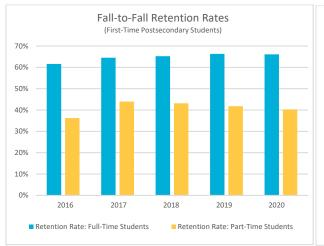


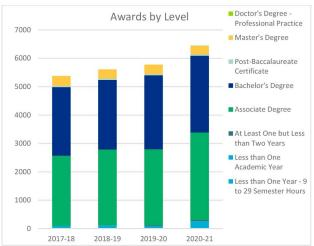






Retention and Awards





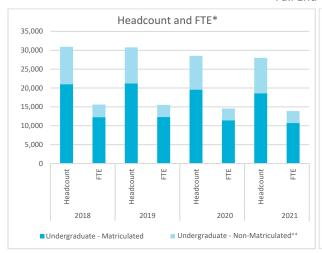
*FTE is full-time equivalent students and is a representation of institutional instructional activity.

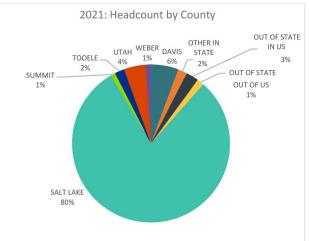
^{**}Approximately 95-100% of Undergraduate – Non-matriculated students each year are high school students.

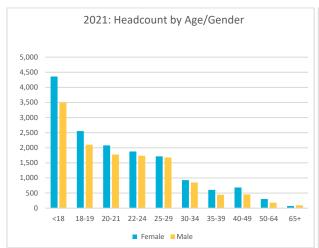
Salt Lake Community College

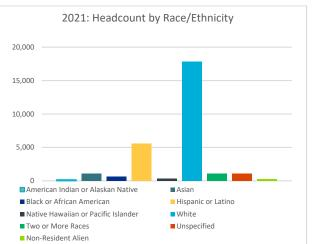
Student Enrollments

Fall End-of-Term

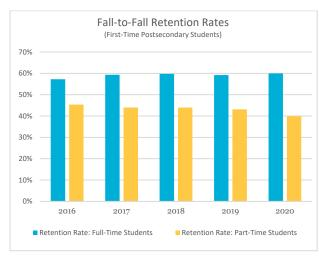


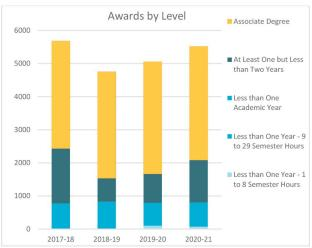






Retention and Awards





^{*}FTE is full-time equivalent students and is a representation of institutional instructional activity.

^{**}Approximately 75-85% of Undergraduate – Non-matriculated students each year are high school students.

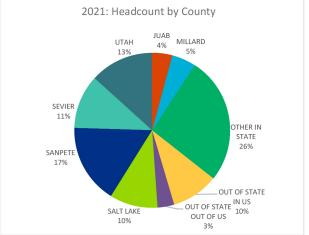
Snow College

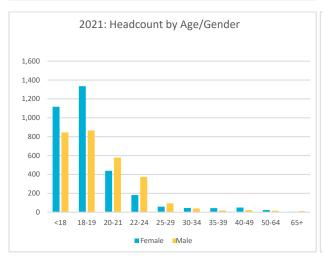
■Undergraduate - Matriculated

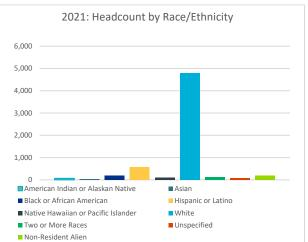
Student Enrollments Fall End-of-Term



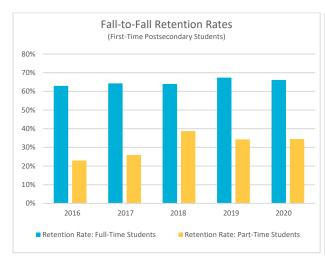
Undergraduate - Non-Matriculated**

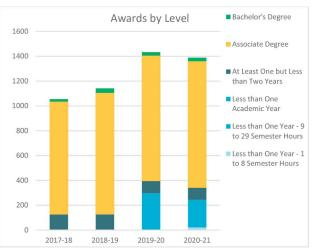






Retention and Awards





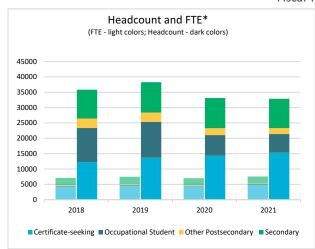
^{*}FTE is full-time equivalent students and is a representation of institutional instructional activity.

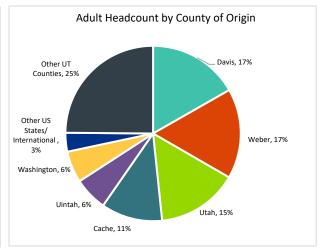
^{**}Approximately 85-90% of Undergraduate – Non-matriculated students each year are high school students.

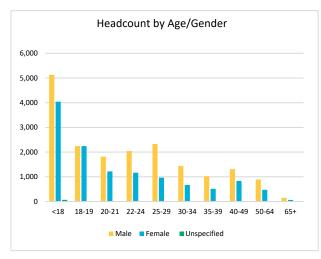
USHE Technical Colleges

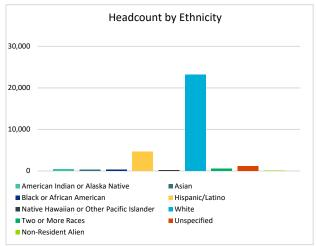
Student Enrollments

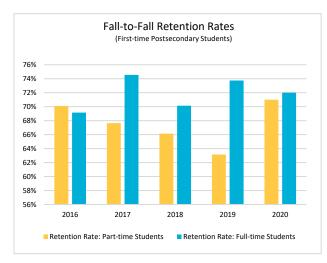
Fiscal Year 2021

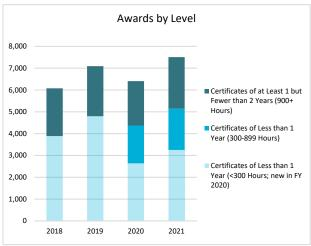












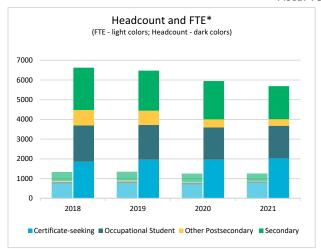
^{*}FTE is full-time equivalent students and is a representation of institutional instructional activity.

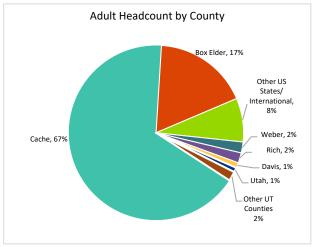
One FTE student = 900 membership hours/year

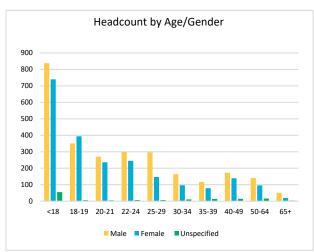
Bridgerland Technical College

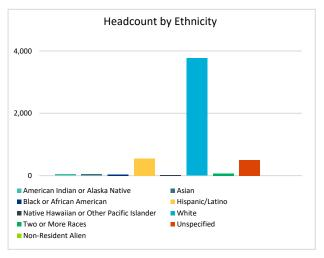
Student Enrollments

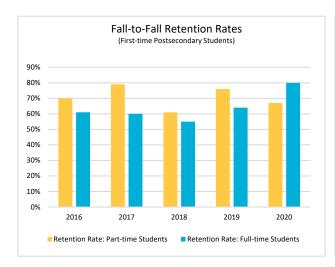
Fiscal Year 2021

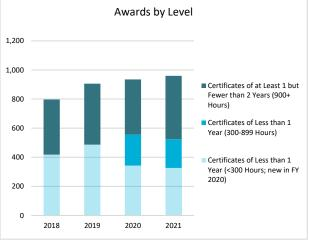












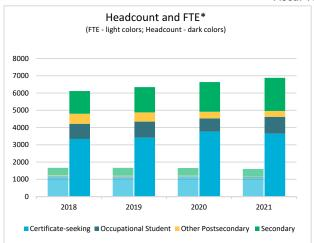
^{*}FTE is full-time equivalent student and is a representation of institutional instructional activity.

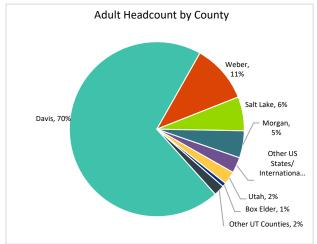
One FTE student = 900 membership hours/year

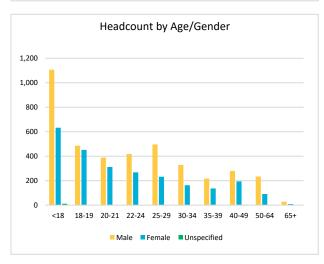
Davis Technical College

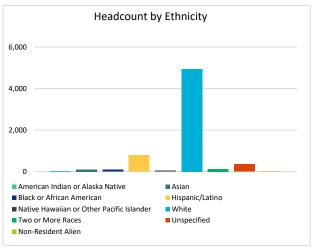
Student Enrollments

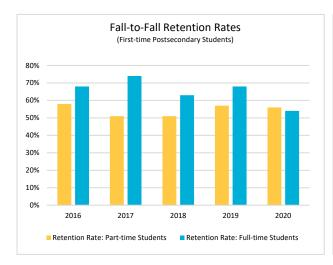
Fiscal Year 2021

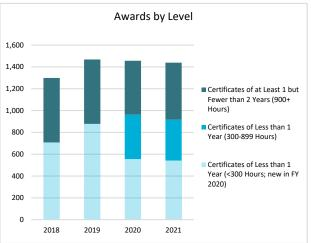












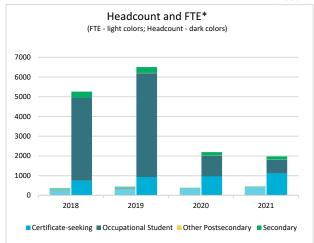
^{*}FTE is full-time equivalent student and is a representation of institutional instructional activity.

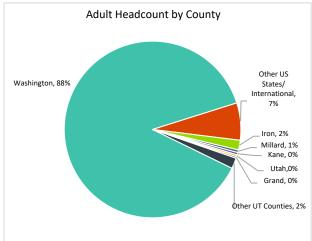
One FTE student = 900 membership hours/year

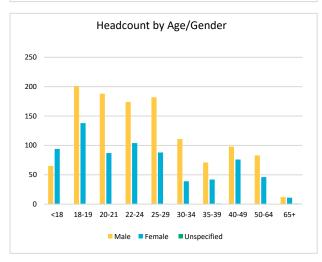
Dixie Technical College

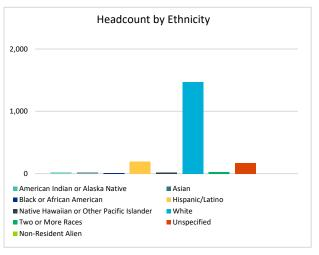
Student Enrollments

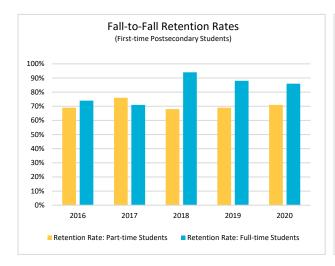
Fiscal Year 2021

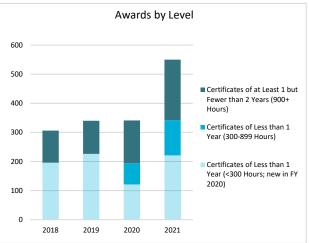












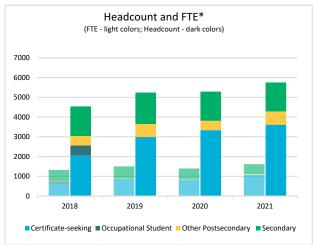
^{*}FTE is full-time equivalent students and is a representation of institutional instructional activity.

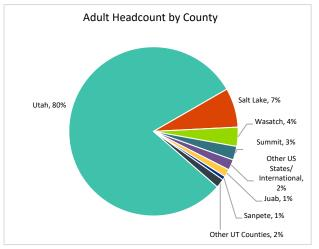
One FTE student = 900 membership hours/year

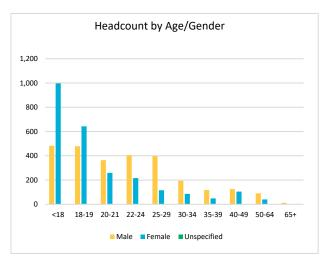
Mountainland Technical College

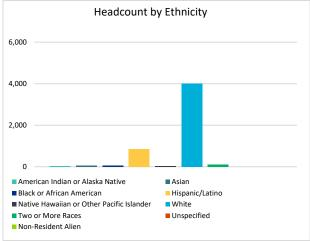
Student Enrollments

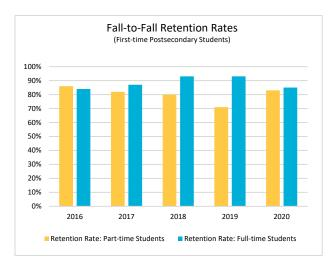
Fiscal Year 2021













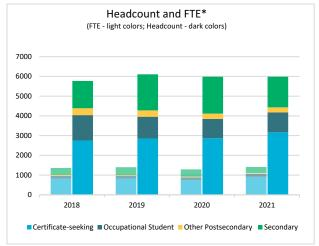
^{*}FTE is full-time equivalent students and is a representation of institutional instructional activity.

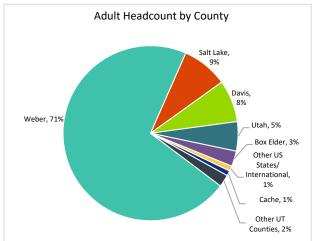
One FTE student = 900 membership hours/year

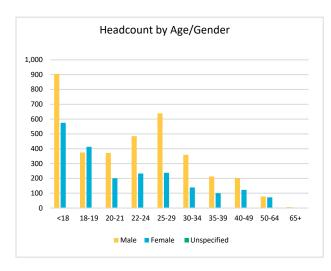
Ogden-Weber Technical College

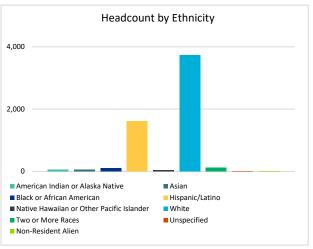
Student Enrollments

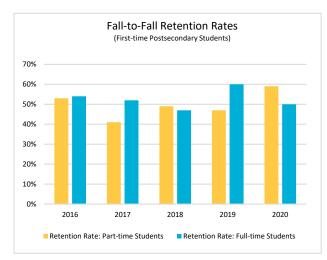
Fiscal Year 2021

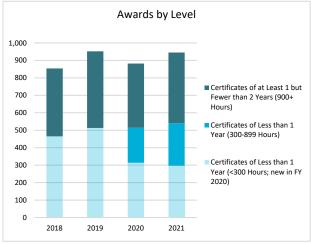












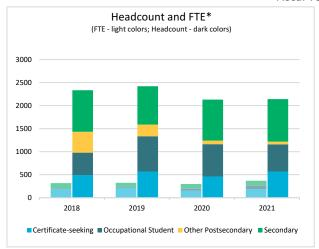
^{*}FTE is full time equivalent students and is a representation of institutional instructional activity.

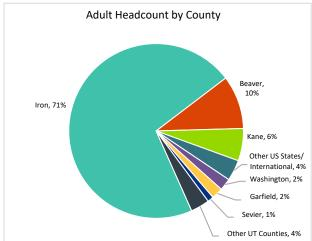
One FTE student = 900 membership hours/year

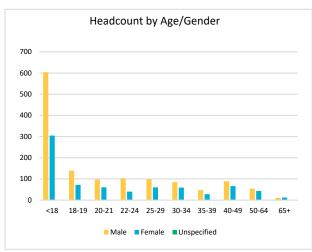
Southwest Technical College

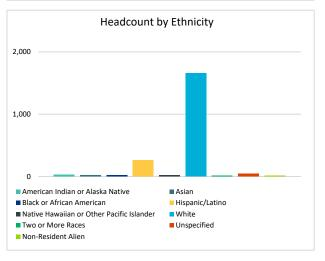
Student Enrollments

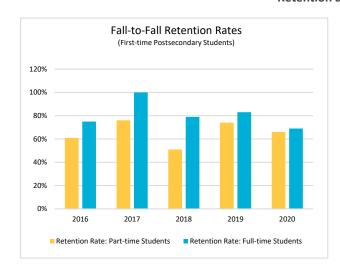
Fiscal Year 2021

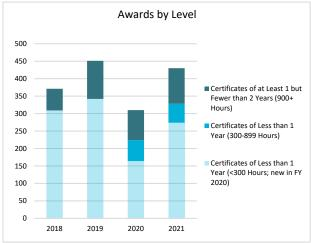












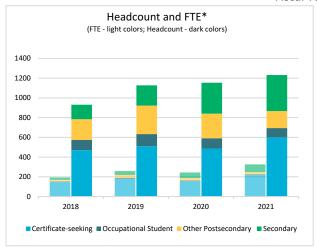
^{*}FTE is full-time equivalent students and is a representation of institutional instructional activity.

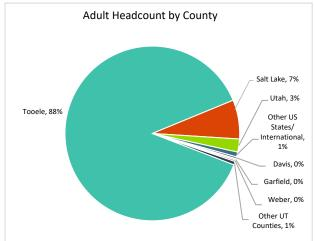
One FTE student = 900 membership hours/year

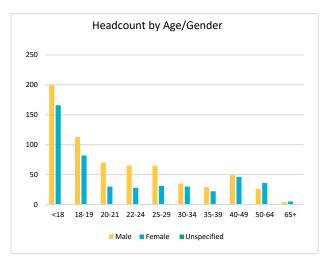
Tooele Technical College

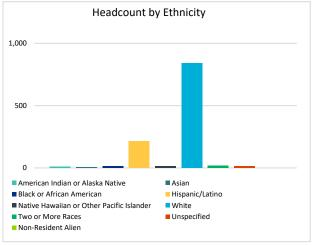
Student Enrollments

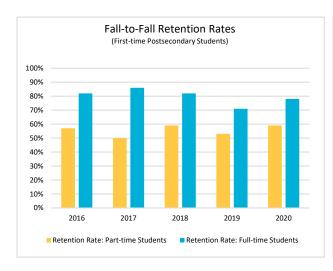
Fiscal Year 2021

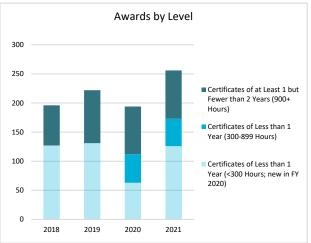












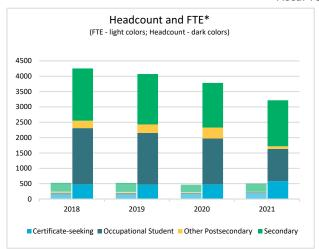
^{*}FTE is full time equivalent students and is a representation of institutional instructional activity.

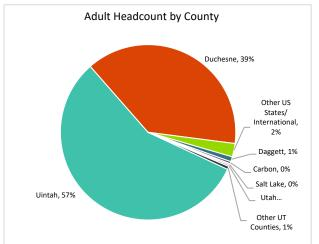
One FTE student = 900 membership hours/year

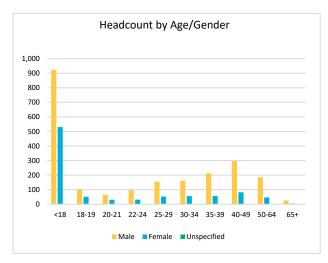
Uintah Basin Technical College

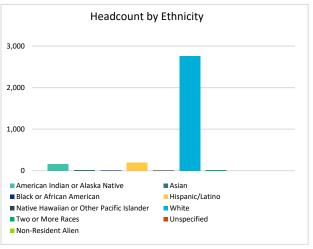
Student Enrollments

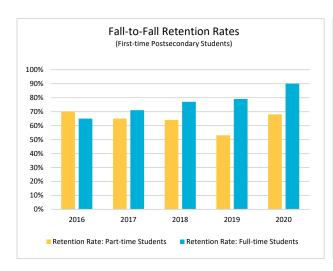
Fiscal Year 2021

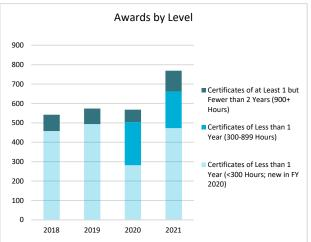












^{*}FTE is full time equivalent students and is a representation of institutional instructional activity.

One FTE student = 900 membership hours/year.